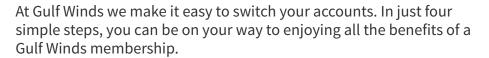
Make the switch to Gulf Winds today.



All it takes is \$5 to open a savings account and begin your lifetime membership with Gulf Winds. Plus, no matter what your needs are, we have a checking account* that will fit your financial life. Want to earn money back on your everyday balance? We can do that. Want a free checking account? We've got that, too. In fact, free is a word we like to use a lot. When you switch to Gulf Winds, you'll get access to free Digital Banking to manage your accounts, free Mobile Check Deposit, a network of free ATMs and much more.

Once you open your account, use the forms in this kit to make the switch easier.

Need more help?

Come into your nearest Gulf Winds branch, call us at **1.800.650.6328** or email us at **info@gogulfwinds.com**.





Branch Locations

- Downtown400 W. Garden StreetPensacola, FL 32502
- Creighton Road 1444 Creighton Road Pensacola, FL 32504
- Blue Angel Pkwy 5996 N. Blue Angel Parkway Pensacola, FL 32526
- 9 Mile Road 220 E. Nine Mile Road Pensacola, FL 32534
- Gulf Breeze
 1300 Shoreline Drive
 Gulf Breeze, FL 3256
- Milton 5850 Highway 90 Milton, FL 32583
- Crawfordville
 11 Preston Circle
 Crawfordville, FL 32327
- Mahan Drive 1447 Mahan Drive Tallahassee, FL 32308
- Kerry Forest 2906 Kerry Forest Parkway Tallahassee, FL 32309
- Monroe Street 133 N. Monroe St. Tallahassee, FL 32301
- Atmore 201 S. Main Street Atmore, AL 36502
- Brewton2580 Douglas AvenueBrewton, AL 36426
- Monroeville 456 S. Alabama Avenue Monroeville, AL 36460



Follow these four simple steps to make the switch.





Open your account

All it takes is \$5 to start (\$5 is always yours if you leave for any reason). Open your account using our **online application** on GoGulfWinds.com, **stop by any branch office** or call us at **1.800.650.6328**.

Step 2

Update direct deposits

Use the **Direct Deposit Request** form to switch direct deposits from an employer or another direct deposit to your Gulf Winds account. Complete the form, sign it, and provide it to your payroll office or any other payer who makes automatic deposits to your account.

Print multiple copies of this form as needed.

Step 3

Update automatic payments and withdrawals

Use the **Automatic Withdrawals Change Authorization** form to have automatic withdrawals made from your Gulf Winds account. Print one authorization for each company that makes automatic withdrawals from your account.

Step 4

Close your old accounts

Use the **Close Account Change Authorization** form to close accounts at other financial institutions and have funds transferred to your Gulf Winds account. Print out and provide one authorization to each financial institution where you have accounts.



Checklist for Electronic Transactions

Use the included **Checklist for Electronic Transactions** to help you review your old accounts for direct deposits and automatic payments.









Direct Deposit

Request Form

Date Employer or other Depositor's Name Please immediately start direct deposits to my account at: **Gulf Winds Credit Union** 220 E. Nine Mile Road Pensacola, FL 32534 Routing Number: 263281679 Account Number: CheckingSavings **NOTE:** For a Gulf Winds Credit Union **Money Market Account**, please be sure to select Checking as the Account Type. If you have any questions about this request, please contact me at: Phone Number: _____ O Day O Evening Email: _ Thank you. Sincerely, Signature Name Address City/State/Zip



Instructions:

Complete this form, sign it, and provide it to your payroll office or any other payer who makes automatic deposits to your account.

Print as many copies as you need.

What's my account number? Find it in Digital Banking:

- 1. After logging in, select the Share Account you want the deposit to go to.
- 2. Click on the *Details* tab in Digital Banking or the mobile app to see your account number.

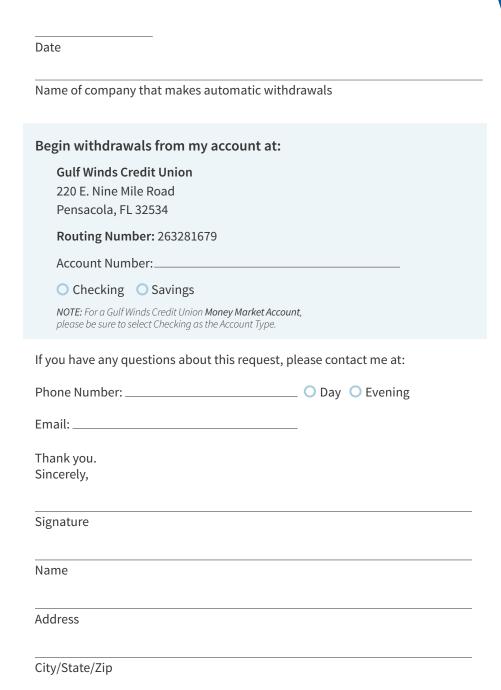
Details

We're Here to Help

If you have any questions, please give us a call at **800.650.6328** or email info@gogulfwinds.com.

Step 1		Step 2		Step 3		Step 4
--------	--	--------	--	--------	--	--------

Automatic WithdrawalsChange Authorization





Instructions:

Complete this form, sign it, and provide it to anyone that makes automatic withdrawls from your account.

Print as many copies as you need.

What's my account number? Find it in Digital Banking:

- 1. After logging in, select the Share Account you want the deposit to go to.
- 2. Click on the *Details* tab in Digital Banking or the mobile app to see your account number.

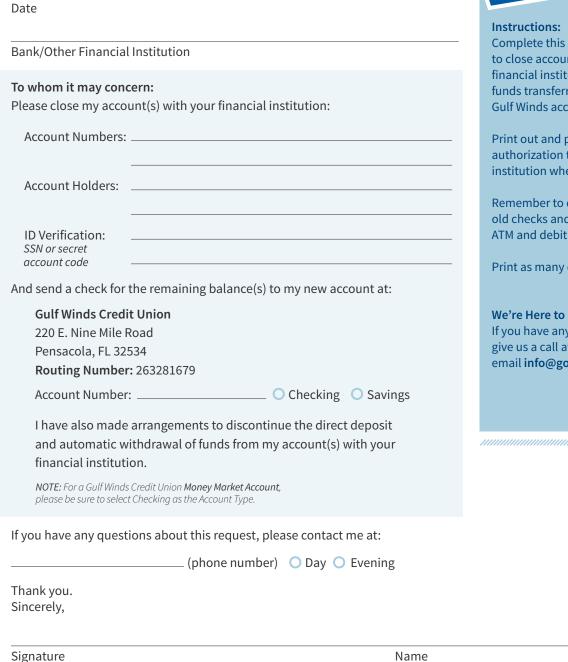
Details

We're Here to Help

If you have any questions, please give us a call at 800.650.6328 or email info@gogulfwinds.com.

Close Account

Change Authorization





Complete this authorization to close accounts at other financial institutions and have funds transferred to your Gulf Winds account.

Print out and provide one authorization to each financial institution where you have accounts.

Remember to destroy and recycle old checks and destroy your old ATM and debit cards.

Print as many copies as you need.

We're Here to Help

If you have any questions, please give us a call at **800.650.6328** or email info@gogulfwinds.com.

Go**Gulf Winds**.com

Address

City/State/Zip

Checklist for Electronic Transactions



Direct Deposits

Deposit Type	Company/Institution	Account Number	Amount	Date	Completed
Employer Payroll					
Social Security					
Pension/Retirement Plan					
Investment/Brokerage					
Other:					
Other:					
Other:					

Automatic Payments and Transfers

Withdrawal Type	Company/Institution	Account Number	Amount	Date	Completed
Home/Auto Insurance					
Life Insurance					
Gas/Electric					
Telephone/Mobile					
Water					
Cable/Satellite/Internet					
Online Streaming Service					
Subscription Service					
Mortgage					
Auto Loan					
Home Equity Loan					
Personal Loan					
Credit Card					
Other:					